





MAYBURY MEWS N6 **£1,300,000 FREEHOLD** 

A FOUR BEDROOM TERRACED TOWNHOUSE, FORMING PART OF A SMALL DEVELOPMENT BUILT IN THE LATE 1980's.

Highgate | 020 8341 1988 | highgate@winkworth.co.uk



for every step...



## **DESCRIPTION:**

The property comprises 1623 sq. ft. accommodation, classically arranged over three levels with the main living space on the first floor. The property features a bathroom on each upper level including one en-suite and a cloakroom/WC on the ground floor. The south/west facing rear garden is accessible via the kitchen/dining room and there is an integral garage. Although currently under repair, residents will once again enjoy use of an exclusive swimming pool (located within the development apartment block) on completion of works.

Maybury Mews is conveniently positioned for easy access to the shops of Crouch End, historic Highgate Village as well as Tube Stations at Highgate or Archway. The Parkland Walk, London's longest linear Local Nature Reserve is within just a minutes' walk

## MATERIAL INFORMATION:

Tenure: Freehold with a leasehold interest in the common parts (125 years from 1988).

**Service Charges:** 3.88% of service charge costs. Estimated service charge to year end 31st December 2024: £2,437.00. This pays for a variety of items including gardening, building insurance, management fees, swimming pool repairs.

Council Tax: Haringey Council BAND G (£3,512.22 for 2024/25).

 $\textbf{Parking:} \ Integral \ Garage \ and \ parking \ for \ one \ further \ car.$ 

**Utilities:** Mains connected electricity, gas, water and sewerage.

**Broadband and Data Coverage:** Ultrafast Broadband services are available (Openreach & Virgin Media) with a very high confidence level of 5G data coverage for mobile phones.

Construction Type: Brick and tile.

Heating: Gas central heating

**Swimming Pool:** Currently out of use for repairs.















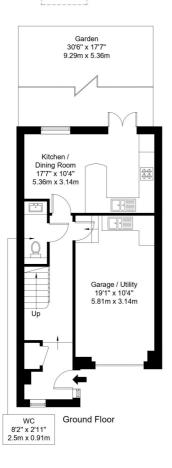


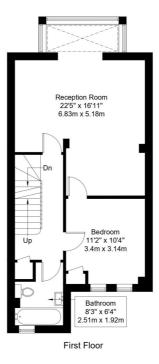
## Maybury Mews, N6 5YT

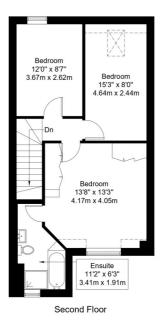
Approx Gross Internal Area = 150.8 sq m / 1623 sq ft
Restricted head height = 1.6 sq m / 17 sq ft
Garden = 49.8 sq m / 536 sq ft
Total = 202.2 sq m / 2176 sq ft

= Reduced headroom below 1.5m / 5'0









Ref:

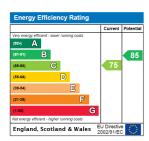
Copyright B L E U P L A N

The Floor plan is not to scale and measurements and areas shown are approximate and therefore should be used for illustrative purposes only. The plan has been prepared in accordance with the RICS code of Measuring Practice and whilst we have confidence in the information produced it must not be relied on. Maximum lengths and widths are represented on the floor plan.

If there is any aspect of particular importance, you should carry out or commission your own inspection of the property.

Copyright @ BleuPlan

This floorplan is for illustration purposes only and is not to scale. The position and size of doors, windows, appliances and other features are approximate.



Highgate | 020 8341 1988 | highgate@winkworth.co.uk



for every step...