







## **KINGSWOOD ROAD**

TADWORTH, SURREY, KT20

# THIS BEAUTIFULLY PRESENTED THREE BEDROOM SEMI-DETACHED ART DECO STYLE HOUSE, IS OFFERED TO THE MARKET WITH NO ONWARD CHAIN.

Kingswood Road is a short stroll from Tadworth train station and village shops including independent traders such as award winning gift shop, butcher, fishmonger, bakery, dry cleaners, vets, hairdressers and florist as well as restaurants, village supermarket and much more besides. The surrounding areas offer open countryside with Epsom Downs Racecourse, Walton Heath and several renowned golf courses close by.







### KINGSWOOD ROAD

TADWORTH, SURREY, KT20

Offered to the market with no onward chain, this lovely property has a bright and spacious feel, with a contemporary finish throughout. The house offers further scope to extend subject to the normal consents.

The welcoming hallway and two main reception rooms, benefit from attractive parquet flooring. The living room has a feature fireplace and large bay window to the front and leads through into the rear dining room with french doors opening into the garden. The modern kitchen has space for a breakfast table, and together with the adjacent utility room, it offers a range of eye and low level units, ample worktop space and some integrated appliances. A downstairs WC completes the ground floor.

The first floor continues to impress, with three good sized double bedrooms and a four piece family bathroom which includes a walk-in shower. The principal bedroom has a bay window to the rear overlooking the garden, and the second and third bedrooms have built in wardrobes.

The secluded rear garden has a large patio, substantial lawned area and a second patio/seating area at the end of the garden which is complimented by a summer house.

Set well back from the road, the house has a larger than average driveway which provides off street parking for several cars, and access to the garage.

Tadworth Primary School and Chinthurst School are both within easy reach. A more comprehensive range of shops, bars and restaurants can be found in Epsom Town Centre which is just a short drive away. The M25 J8 is 3.5 miles away and allows access to both Heathrow and Gatwick airports, whilst the famous Epsom Racecourse and the surrounding Green Belt offer walks and bridle ways ideal for the riding, cycling and walking enthusiast.

### **BANSTEAD OFFICE**

01737 362 362 | banstead@winkworth.co.uk

### AT A GLANCE...

- Entrance Hall
- Living Room 19'3" x 11'9" (5.85m x 3.56m)
- Dining Room 12'6" x 9'9" (3.82m x 2.94m)
- Kitchen 10'6" x 10'3" (3.20m x 3.12m)
- Utility Room 22'3" x 7'3" (6.80m x 2.20m)
- Downstairs WC
- Bedroom 1 18'9" x 10'9" (5.73m x 3.29m)
- Bedroom 2 14'3" x 10'6" (4.38m x 3.20m)
- Bedroom 3 10'6" x 9'6" (3.20m x 2.88m)
- Family Bathroom
- Garage 15'1" x 8'0" (4.60m x 2.44m)
- Garden 105' (31.8m)











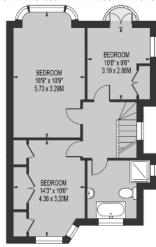




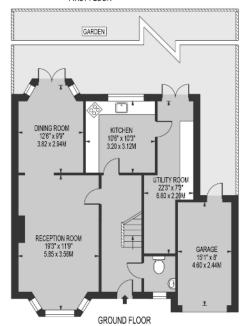
### KINGSWOOD ROAD

APPROXIMATE GROSS INTERNAL FLOOR AREA: 1277 SQ FT - 118.65 SQ M
(EXCLUDING GARAGE)

APPROXIMATE GROSS INTERNAL FLOOR AREA OF GARAGE: 121 SQ FT - 11.22 SQ M

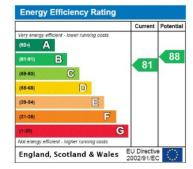


FIRST FLOOR



FOR ILLUSTRATION PURPOSES ONLY

THIS FLOOR PLAN SHOULD BE USED AS A GENERAL OUTLINE FOR CUIDANCE OILY AND DOES NOT CONSTITUTE IN WHOLE OR IN PART AN OFFER OR CONTRACT
ANY INTENDINCE PURCHASER OR LESSEE SHOULD SAFETY THEMSELVES BY INSPECTION, SEARCHES, ENQUIRES AND FULL SUPPLY AS TO THE CORRECTIONS OF PACH STATEMENT.
ANY AREAS, MESQUERENIS OR DISTANCES QUIDTED ARE APPROXIMANT END SHOULD NOT BE USED TO VALUE A PROPERTY OR BE THE BASIS OF ANY SALE OR LET.





Under the Consumer Protection Regulations 2008, these Particulars are a guide and act as information only. All details are given in good faith and are believed to be correct at time of printing. Winkworth give no representation as to their accuracy and potential purchasers or tenants must satisfy themselves by inspection or otherwise as to their correctness. No employee of Winkworth has authority to make or give any representation or warranty in relation to this property.

# Banstead office

100 High Street, Banstead, SM7 2NN 01737 362 362 | banstead@winkworth.co.uk

