






THE GLASSWORKS, DEPTFORD, LONDON, SE8 **£460,000 LEASEHOLD**

A BEAUTIFULLY PRESENTED TWO BEDROOM, 6TH FLOOR, APARTMENT THAT IS PART OF THE POPULAR GLASSWORKS DEVELOPMENT NEXT TO DEPTFORD BRIDGE, MEASURING CIRCA 774 SQUARE FOOT. EWS1 COMPLIANT!

Greenwich | 02030533033 | greenwich@winkworth.co.uk

Winkworth



DESCRIPTION:

A beautifully presented two bedroom, 6th floor, apartment that is part of the popular Glassworks Development next to Deptford Bridge, measuring circa 774 square foot. EWS1 compliant!

In excellent order throughout the property comprises a superb 16ft covered balcony. There is a lovely and bright 17ft kitchen lounge, two double bedrooms and two modern bathrooms. The rear bedroom has lovely views toward the city. Added benefits include a large hallway and plenty of storage. The property would make an excellent BUY TO LET investment!

The Glassworks is conveniently located just moments from Deptford Bridge DLR, but is also just a short walk to both Greenwich and Deptford town centres. This means it has access to a wide variety of shops and restaurants, and also Greenwich mainline rail and riverboat service.


AT A GLANCE

- Beautiful two bedroom apartment
- excellent condition
- Glassworks development
- circa 774 square foot
- 6th floor with lift
- large 16ft balcony
- two bathrooms
- good storage
- Moments from DLR
- close to Greenwich town centre





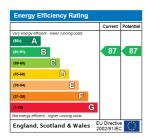




Fourth Floor Approx. 71.9 sq. metres (774.3 sq. feet) Reception / Kitchen 4.76m (157") max x 5.21m (17'1") Bedroom 2.96m (99") max x 6.15m (20'2") max Reception / Kitchen 4.76m (157") max x 5.21m (17'1")

Total area: approx. 71.9 sq. metres (774.3 sq. feet)

This floorplan is for illustration purposes only and is not to scale. The position and size of doors, windows, appliances and other features are approximate.



Greenwich | 02030533033 | greenwich@winkworth.co.uk



winkworth.co.uk

See things differently