




The Gardens, Uddens Drive Wimborne, Dorset, BH21 7BN

in association with

The Gardens
Uddens Drive
Wimborne,
Dorset, BH21 7BN


A large 4 bedroom detached residence extending to over 3,000ft², standing in lovely private grounds of almost 5.3 acres, on the fringe of Uddens Forest and close to the Holt Heath National Nature Reserve.

GUIDE PRICE: £1,750,000 FREEHOLD





Winkworth



This attractive, well proportioned family home offers complete privacy and peace, being set behind electric security gates 1.2 miles from the A31 in the midst of sweeping lawns with a heated outdoor swimming pool, a superb walled garden and a superb outlook over the adjacent fields.

The house was traditionally constructed in the 1980s, to a characterful design including brick elevations, a stone plinth, brick corbelling, timbered features, herringbone panels and a roof of small plain clay tiles (with an ornate ridge and finials.)

Directions: From the Canford Bottom gyratory, proceed towards Ferndown on the A31. Take the first turning on the left into Uddens Drive. At the first junction, turn right, continuing along Uddens Drive, and the entrance to The Gardens can be found on the left hand side.

EPC: E

COUNCIL TAX: TBC









It is connected to mains electricity and water, and benefits from oil fired heating, leaded double glazed mahogany windows, cornicing and picture rails, oak strip flooring to much of the ground floor, 4 reception rooms including a 21ft x 17ft sitting room, a large kitchen/breakfast room, 4 large double bedrooms and 3 bathrooms. Outside, the gardens are a particular feature, and there are 2 double garages and extensive parking.


A covered entrance way leads to a long hall giving access to a cloakroom.

Double doors lead to the superb, dual aspect sitting room which has a feature fireplace (with electric fire) and double doors to a garden terrace. There is also a spacious dual aspect lounge with an ornate plaster open fireplace and wood burner, and double doors giving superb views onto the gardens. Double doors lead through to an impressive dining room with an ornate ceiling and double doors to outside.

There is also a study overlooking the driveway and The kitchen/breakfast room features a gardens. comprehensive range framed units, hardwood work surfaces, ceramic sink, oil fired cooker, range Rayburn extractor, ceramic hob, double fan oven, island/breakfast bar, and double doors to a conservatory overlooking the terrace and garden, with a stone floor.

Off the kitchen there is a utility room with butler's sink, worktop, units, space for American style fridge-freezer, and door to outside.









On the first floor there is a semi-galleried landing with oak strip flooring and a walk-in linen cupboard housing the hot water cylinder.


Bedroom 1 has a comprehensive range of furniture and a walkway to a superb split level en suite bath/shower room (comprising a large bath, twin wash basins, WC, walk-in double shower, and 4 full height cupboards.)

Bedroom 2 is a 21ft dual aspect bedroom with 3 rooflights, access to eaves space, a fully tiled en suite bathroom, and a door to a dressing room. Bedroom 3 is a large double room with fitted furniture and a 'jack & jill' door to the family bathroom, and bedroom 4 is also a double room, with fitted furniture.

The Gardens boasts an impressive approach, with a pavioured slipway enclosed by high brick walling, a pair of wrought iron electric gates and a security entry system. A driveway of about 50m, flanked by lawns and trees including beech, oak and conifers, and giving complete privacy, leads to the house.

There is 4-car garaging with 2 electric up-and-over doors and a gabled roof

The Gardens stands in almost 5.3 acres of grounds, composed of sweeping lawns, a wealth of trees and shrubs (including oak, maple, laurel, cherry, beech, acer and camellia), a large stone paved and ballustraded entertaining terrace, a pond with waterfall and terrace surround, a children's play area and meadowland partly enclosed by a historic high wall.










A separate drive leads to a large concrete hardstanding suitable for boats/caravans, and there is a dilapidated timber garden store, rough pasture, and a walled garden enclosed on all sides by an impressive 3m high wall.

There is also a $10m \times 5m$ swimming pool $10m \times 5m$ set in a paved surround (with summer and winter cover, electric Calorex heat pump and sand filter) which benefits from a brick built pool house (with verandah and kitchen area with sink, units, tiled floor and breakfast bar to seat 4.)

Occupying the site of a former Victorian farmhouse, The Gardens stands in a beautiful, private setting. It enjoys good road access to the A31 which connects with the M27 towards Southampton and London, to Bournemouth airport, and to the beautiful beaches of Poole and the Jurassic Coast.

The picturesque market town of Wimborne Minster is centred around a charming town square and boasts a lively shopping area featuring both independent shops and national chain stores, a good range of pubs and restaurants, the Tivoli theatre/cinema and the historic Minster church. There are state schools for all ages, and the surrounding area is well served by both grammar and independent schools. There is easy access by road to the coastal towns of Poole and Bournemouth, both of which have mainline rail links to London Waterloo. Beautiful countryside surrounds the town and Dorset's stunning beaches are within easy reach.


















DISCLAIMER:

Winkworth wishes to inform prospective buyers that these particulars are a guide and act as information only. All our details are given in good faith and believed to be correct at the time of issue but they don't form part of an offer or contract. No Winkworth employee has authority to make or give any representation or warranty in relation to this property. All fixtures and fittings, whether fitted or not are deemed removable by the vendor unless stated otherwise and room sizes are measured between internal wall surfaces, including furnishings.





The Promap image is not intended as a precise representation of the property's boundaries or area of land. It should be treated as an approximate guide only. Interested parties should have their solicitor check the exact dimensions on the Title Plan.

15 East Street | Wimborne | Dorset | BH21 1DT properties@christopherbatten.co.uk 01202 841171



Winkworth

in association with Win