

1 BEECH AVENUE SOUTHBOURNE BH6 3ST

OFFERS IN EXCESS OF £800,000 FREEHOLD

"A substantial six bedroom, four reception room detached family home occupying a corner plot, just 550 metres to Southbourne cliff tops"

# Winkworth


for every step...


### OFFERS IN EXCESS OF £800,000

Six Bedrooms
Four Reception Rooms
Four En-Suite Shower Rooms
Set Over Three Floors
Corner Plot
Off Road Parking For Several Vehicles
Flexible Accomodation
550 Metres To Southbourne Cliff Tops

EPC: El COUNCIL TAX: F | FREEHOLD |

01202 434365 southbourne@winkworth.co.uk









### Why Beech Avenue?

Beech Avenue is conveniently located just 100 metres to South-bourne's vibrant high street which has been rejuvenated over recent years to include a range of independent cafés, restaurants and convenience shops along with excellent transport links and Pokesdown train station for anyone needing to commute. The cliff tops are approximately 500 metres away where you can enjoy the panoramic views from the Isle of Wight to Old Harry Rock. Stroll down the zig zag to find miles of golden sandy beach with a promenade stretching from Hengistbury Head to Sandbanks. Enjoy one of the many water sports available by Boscombe Pier or simply sit in one of the beach side restaurants or bars, whatever you decide, there is something for everyone. This property is ideal for anyone looking to enjoy coastal living.

This impressive six bedroom, four reception room family home is set over three floors, offering flexible accommodation. The kitchen has a range of storage cupboards with space and plumbing for free-standing oven and white goods, worktops and flooring to complement. There are four receptions, providing ample space for a home office. The ground floor bathroom includes a corner bath with hand held shower attachment, wash hand basin and wc.

The first floor accommodation enjoys four bedrooms, all benefiting from en-suite shower rooms. The second floor has a further two bedrooms sharing a further shower room.

Outside, the garden has been laid with artificial grass for low maintenance, while the front of the property provides off road parking for several vehicles.











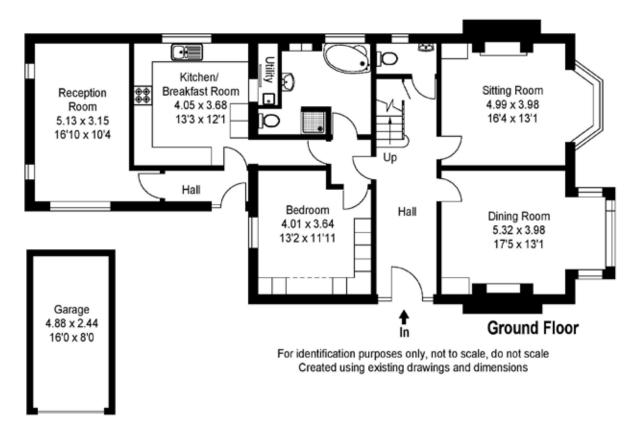


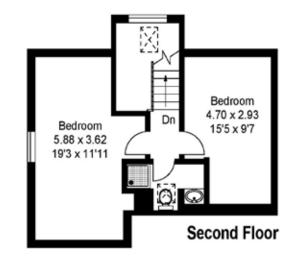


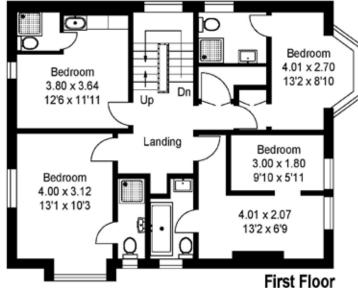




Garage Approximate Gross Internal Area :- 12 sq m / 128 sq ft







#### DISCLAIMER:

Winkworth wishes to inform prospective buyers that these particulars are a guide and act as information only. All our details are given in good faith and believed to be correct at the time of issue but they don to form part of an offer or contract. No Winkworth employee has authority to make or give any representation or warranty in relation to this property. All fixtures and fittings, whether fitted or not are deemed removable by the vendor unless stated otherwise and room sizes are measured between internal wall surfaces, including furnishings.







Ariana Woolrych

awoolrych@winkworth.co.uk 07918 932490 Winkworth Southbourne 29 Southbourne Grove, Bournemouth, Dorset, BH6 30T

01202 434365 southbourne@winkworth.co.uk winkworth.co.uk/southbourne

"Family is very important to Ariana as she comes from a large Greek family. She enjoys travelling, entertaining and keeping fit.

Property has been part of Ariana's life since she was a baby with her father being a developer and her mother running and managing country homes. She started her career in agency in 2012 locally and her partner is also an estate agent in the Canford Cliffs area.

In 2021 Ariana started her SAVA qualification, which once complete, will make her a qualified RICS surveyor and one of the most knowledgeable people on the Southbourne high street to have visit your home."

## Winkworth

for every step...